Part IV

Flows and Cuts

EADS © Ernst Mayr, Harald Räcke

426

428

Cuts

Definition 1

An (s, t)-cut in the graph G is given by a set $A \subset V$ with $s \in A$ and $t \in V \setminus A$.

Definition 2

The capacity of a cut A is defined as

$$\operatorname{cap}(A, V \setminus A) := \sum_{e \in \operatorname{out}(A)} c(e)$$
,

where $\operatorname{out}(A)$ denotes the set of edges of the form $A \times V \setminus A$ (i.e. edges leaving A).

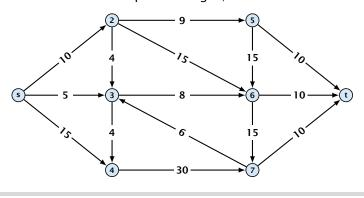
Minimum Cut Problem: Find an (s, t)-cut with minimum capacity.

EADS | | | | | | | © Ernst Mayr, Harald Räcke

11 Introduction

Flow Network

- directed graph G = (V, E); edge capacities c(e)
- two special nodes: source s; target t;
- ▶ no edges entering *s* or leaving *t*;
- at least for now: no parallel edges;



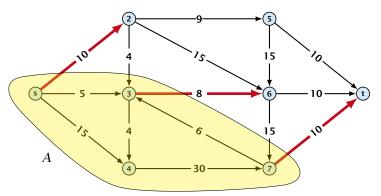
EADS © Ernst Mayr, Harald Räcke

11 Introduction

427

Cuts

Example 3



The capacity of the cut is $cap(A, V \setminus A) = 28$.

EADS © Ernst Mayr, Harald Räcke

11 Introduction

Flows

Definition 4

An (s,t)-flow is a function $f:E\mapsto \mathbb{R}^+$ that satisfies

1. For each edge *e*

$$0 \le f(e) \le c(e)$$
.

(capacity constraints)

2. For each $v \in V \setminus \{s, t\}$

$$\sum_{e \in \text{out}(v)} f(e) = \sum_{e \in \text{into}(v)} f(e) .$$

(flow conservation constraints)

EADS

EADS © Ernst Mayr, Harald Räcke

11 Introduction

430

432

Flows

Definition 5

The value of an (s, t)-flow f is defined as

$$\operatorname{val}(f) = \sum_{e \in \operatorname{out}(s)} f(e)$$
.

Maximum Flow Problem: Find an (s, t)-flow with maximum value.

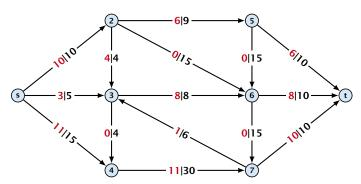
EADS © Ernst Mayr, Harald Räcke

11 Introduction

431

Flows

Example 6



The value of the flow is val(f) = 24.

Flows

Lemma 7 (Flow value lemma)

Let f a flow, and let $A \subseteq V$ be an (s,t)-cut. Then the net-flow across the cut is equal to the amount of flow leaving s, i.e.,

$$\operatorname{val}(f) = \sum_{e \in \operatorname{out}(A)} f(e) - \sum_{e \in \operatorname{into}(A)} f(e)$$
.

ПП EADS

Proof.

$$val(f) = \sum_{e \in out(s)} f(e)$$

$$= \sum_{e \in out(s)} f(e) + \sum_{v \in A \setminus \{s\}} \left(\sum_{e \in out(v)} f(e) - \sum_{e \in in(v)} f(e) \right)$$

$$= \sum_{e \in out(A)} f(e) - \sum_{e \in into(A)} f(e)$$

The last equality holds since every edge with both end-points in A contributes negatively as well as positively to the sum in line 2. The only edges whose contribution doesn't cancel out are edges leaving or entering A.

© Ernst Mayr, Harald Räcke

11 Introduction

434

436

Corollary 9

Let f be an (s,t)-flow and let A be an (s,t)-cut, such that

$$val(f) = cap(A, V \setminus A).$$

Then f is a maximum flow.

Proof.

Suppose that there is a flow f' with larger value. Then

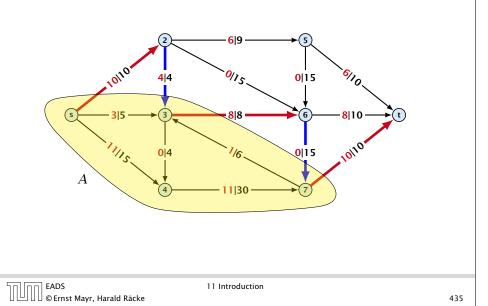
$$cap(A, V \setminus A) < val(f')$$

$$= \sum_{e \in out(A)} f'(e) - \sum_{e \in into(A)} f'(e)$$

$$\leq \sum_{e \in out(A)} f'(e)$$

$$\leq cap(A, V \setminus A)$$

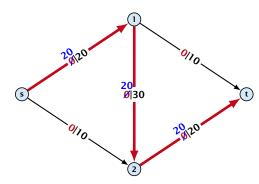
Example 8



12 Augmenting Path Algorithms

Greedy-algorithm:

- start with f(e) = 0 everywhere
- find an s-t path with f(e) < c(e) on every edge
- augment flow along the path
- repeat as long as possible



EADS © Ernst Mayr, Harald Räcke

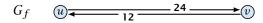
12.1 The Generic Augmenting Path Algorithm

The Residual Graph

From the graph G = (V, E, c) and the current flow f we construct an auxiliary graph $G_f = (V, E_f, c_f)$ (the residual graph):

- ▶ Suppose the original graph has edges $e_1 = (u, v)$, and $e_2 = (v, u)$ between u and v.
- G_f has edge e'_1 with capacity $\max\{0, c(e_1) f(e_1) + f(e_2)\}$ and e_2' with with capacity $\max\{0, c(e_2) - f(e_2) + f(e_1)\}.$





© Ernst Mayr, Harald Räcke

12.1 The Generic Augmenting Path Algorithm

438

Augmenting Path Algorithm

Animation for augmenting path algorithms is only available in the lecture version of the slides.

12.1 The Generic Augmenting Path Algorithm

Augmenting Path Algorithm

Definition 10

An augmenting path with respect to flow f, is a path from s to tin the auxiliary graph G_f that contains only edges with non-zero capacity.

Algorithm 44 FordFulkerson(G = (V, E, c))

- 1: Initialize $f(e) \leftarrow 0$ for all edges.
- 2: while \exists augmenting path p in G_f do
- augment as much flow along p as possible.

EADS © Ernst Mayr, Harald Räcke

12.1 The Generic Augmenting Path Algorithm

Augmenting Path Algorithm

Theorem 11

A flow f is a maximum flow **iff** there are no augmenting paths.

Theorem 12

The value of a maximum flow is equal to the value of a minimum cut.

Proof.

Let f be a flow. The following are equivalent:

- 1. There exists a cut A, B such that val(f) = cap(A, B).
- 2. Flow f is a maximum flow.
- **3.** There is no augmenting path w.r.t. f.

Augmenting Path Algorithm

 $1. \Rightarrow 2.$

This we already showed.

 $2. \Rightarrow 3.$

If there were an augmenting path, we could improve the flow. Contradiction.

- $3. \Rightarrow 1.$
- Let *f* be a flow with no augmenting paths.
- ▶ Let A be the set of vertices reachable from s in the residual graph along non-zero capacity edges.
- ▶ Since there is no augmenting path we have $s \in A$ and $t \notin A$.

EADS © Ernst Mayr, H<u>arald Räcke</u>

12.1 The Generic Augmenting Path Algorithm

442

Analysis

Assumption:

All capacities are integers between 1 and C.

Invariant:

Every flow value f(e) and every residual capacity $c_f(e)$ remains integral troughout the algorithm.

Augmenting Path Algorithm

$$val(f) = \sum_{e \in out(A)} f(e) - \sum_{e \in into(A)} f(e)$$
$$= \sum_{e \in out(A)} c(e)$$
$$= cap(A, V \setminus A)$$

This finishes the proof.

Here the first equality uses the flow value lemma, and the second exploits the fact that the flow along incoming edges must be 0 as the residual graph does not have edges leaving A.

EADS © Ernst Mayr, Harald Räcke

12.1 The Generic Augmenting Path Algorithm

443

Lemma 13

The algorithm terminates in at most $val(f^*) \leq nC$ iterations, where f^* denotes the maximum flow. Each iteration can be implemented in time O(m). This gives a total running time of O(nmC).

Theorem 14

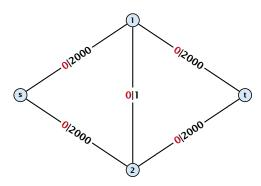
If all capacities are integers, then there exists a maximum flow for which every flow value f(e) is integral.

12.1 The Generic Augmenting Path Algorithm

∐]∐∐ © Ernst Mayr, Harald Räcke

A Bad Input

Problem: The running time may not be polynomial.



Question:

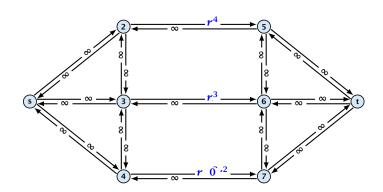
Can we tweak the algorithm so that the running time is polynomial in the input length?

© Ernst Mayr, Harald Räcke

12.1 The Generic Augmenting Path Algorithm

A Pathological Input

Let $r = \frac{1}{2}(\sqrt{5} - 1)$. Then $r^{n+2} = r^n - r^{n+1}$.



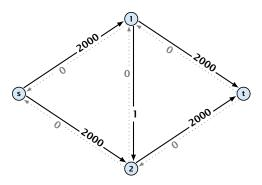
Running time may be infinite!!!

See the lecture-version of the slides for the animation.

∐∐∐ © Ernst Mayr, Harald Räcke

A Bad Input

Problem: The running time may not be polynomial.



Question:

Can we tweak the algorithm so that the running time is polynomial in the input length?

> See the lecture-version of the slides for the animation.

EADS © Ernst Mayr, Harald Räcke

12.1 The Generic Augmenting Path Algorithm

How to choose augmenting paths?

- We need to find paths efficiently.
- ▶ We want to guarantee a small number of iterations.

Several possibilities:

- Choose path with maximum bottleneck capacity.
- Choose path with sufficiently large bottleneck capacity.
- Choose the shortest augmenting path.

Overview: Shortest Augmenting Paths

Lemma 15

The length of the shortest augmenting path never decreases.

Lemma 16

After at most O(m) augmentations, the length of the shortest augmenting path strictly increases.

EADS © Ernst Mayr, Harald Räcke 12.2 Shortest Augmenting Paths

450

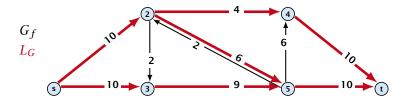
452

Shortest Augmenting Paths

Define the level $\ell(v)$ of a node as the length of the shortest *s-v* path in G_f .

Let L_G denote the subgraph of the residual graph G_f that contains only those edges (u, v) with $\ell(v) = \ell(u) + 1$.

A path P is a shortest s-u path in G_f if it is a an s-u path in L_G .



Overview: Shortest Augmenting Paths

These two lemmas give the following theorem:

Theorem 17

The shortest augmenting path algorithm performs at most $\mathcal{O}(mn)$ augmentations. This gives a running time of $\mathcal{O}(m^2n)$.

Proof.

- We can find the shortest augmenting paths in time $\mathcal{O}(m)$ via BFS.
- O(m) augmentations for paths of exactly k < n edges.

EADS

EADS © Ernst Mayr, Harald Räcke

12.2 Shortest Augmenting Paths

451

In the following we assume that the residual graph G_f does not contain zero capacity edges.

This means, we construct it in the usual sense and then delete edges of zero capacity.

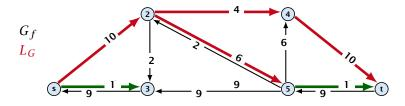
Shortest Augmenting Path

First Lemma:

The length of the shortest augmenting path never decreases.

- After an augmentation the following changes are done in G_f .
- Some edges of the chosen path may be deleted (bottleneck edges).
- ► Back edges are added to all edges that don't have back edges so far.

These changes cannot decrease the distance between s and t.



Shortest Augmenting Paths

Theorem 18

The shortest augmenting path algorithm performs at most $\mathcal{O}(mn)$ augmentations. Each augmentation can be performed in time $\mathcal{O}(m)$.

Theorem 19 (without proof)

There exist networks with $m = \Theta(n^2)$ that require O(mn) augmentations, when we restrict ourselves to only augment along shortest augmenting paths.

Note:

There always exists a set of m augmentations that gives a maximum flow.

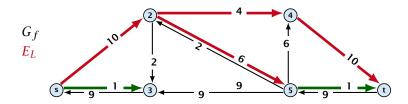
Shortest Augmenting Path

Second Lemma: After at most m augmentations the length of the shortest augmenting path strictly increases.

Let E_L denote the set of edges in graph L_G at the beginning of a round when the distance between s and t is k.

An s-t path in G_f that does use edges not in E_L has length larger than k, even when considering edges added to G_f during the round.

In each augmentation one edge is deleted from E_L .



Shortest Augmenting Paths

When sticking to shortest augmenting paths we cannot improve (asymptotically) on the number of augmentations.

However, we can improve the running time to $\mathcal{O}(mn^2)$ by improving the running time for finding an augmenting path (currently we assume $\mathcal{O}(m)$ per augmentation for this).

Shortest Augmenting Paths

We maintain a subset E_L of the edges of G_f with the guarantee that a shortest s-t path using only edges from E_L is a shortest augmenting path.

With each augmentation some edges are deleted from E_L .

When E_L does not contain an s-t path anymore the distance between s and t strictly increases.

Note that E_L is not the set of edges of the level graph but a subset of level-graph edges.

EADS © Ernst Mayr, Harald Räcke 12.2 Shortest Augmenting Paths

458

460

Let a phase of the algorithm be defined by the time between two augmentations during which the distance between s and tstrictly increases.

Initializing E_L for the phase takes time $\mathcal{O}(m)$.

The total cost for searching for augmenting paths during a phase is at most O(mn), since every search (successful (i.e., reaching t) or unsuccessful) decreases the number of edges in E_L and takes time $\mathcal{O}(n)$.

The total cost for performing an augmentation during a phase is only $\mathcal{O}(n)$. For every edge in the augmenting path one has to update the residual graph G_f and has to check whether the edge is still in E_L for the next search.

There are at most n phases. Hence, total cost is $O(mn^2)$.

Suppose that the initial distance between s and t in G_f is k.

 E_L is initialized as the level graph L_G .

Perform a DFS search to find a path from s to t using edges from E_L .

Either you find t after at most n steps, or you end at a node vthat does not have any outgoing edges.

You can delete incoming edges of v from E_L .

EADS © Ernst Mayr, Harald Räcke EADS

12.2 Shortest Augmenting Paths

459

How to choose augmenting paths?

- We need to find paths efficiently.
- We want to guarantee a small number of iterations.

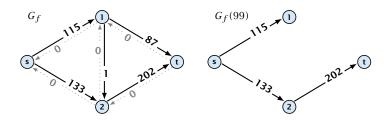
Several possibilities:

- Choose path with maximum bottleneck capacity.
- Choose path with sufficiently large bottleneck capacity.
- Choose the shortest augmenting path.

Capacity Scaling

Intuition:

- ► Choosing a path with the highest bottleneck increases the flow as much as possible in a single step.
- Don't worry about finding the exact bottleneck.
- ▶ Maintain scaling parameter Δ .
- ▶ $G_f(\Delta)$ is a sub-graph of the residual graph G_f that contains only edges with capacity at least Δ .



TI III EADS

© Ernst Mayr, Harald Räcke

12.3 Capacity Scaling

462

464

Capacity Scaling

Algorithm 45 maxflow(G,s,t,c)1: foreach $e \in E$ do $f_e \leftarrow 0$; 2: $\Delta \leftarrow 2^{\lceil \log_2 C \rceil}$ 3: while $\Delta \geq 1$ do 4: $G_f(\Delta) \leftarrow \Delta$ -residual graph 5: while there is augmenting path P in $G_f(\Delta)$ do 6: $f \leftarrow \text{augment}(f,c,P)$ 7: update $(G_f(\Delta))$ 8: $\Delta \leftarrow \Delta/2$ 9: return f

EADS © Ernst Mayr, Harald Räcke 12.3 Capacity Scaling

463

Capacity Scaling

Assumption:

All capacities are integers between 1 and \mathcal{C} .

Invariant:

All flows and capacities are/remain integral throughout the algorithm.

Correctness:

The algorithm computes a maxflow:

- ▶ because of integrality we have $G_f(1) = G_f$
- therefore after the last phase there are no augmenting paths anymore
- this means we have a maximum flow.

Capacity Scaling

Lemma 20

There are $\lceil \log C \rceil$ *iterations over* Δ .

Proof: obvious.

Lemma 21

Let f be the flow at the end of a Δ -phase. Then the maximum flow is smaller than $\operatorname{val}(f) + 2m\Delta$.

Proof: less obvious, but simple:

- ▶ There must exist an s-t cut in $G_f(\Delta)$ of zero capacity.
- in G_f this cut can have capacity at most $2m\Delta$.
- ► This gives me an upper bound on the flow that I can still add.

Capacity Scaling

Lemma 22

There are at most 2m augmentations per scaling-phase.

Proof:

- ▶ Let *f* be the flow at the end of the previous phase.
- $ightharpoonup \operatorname{val}(f^*) \le \operatorname{val}(f) + 2m\Delta$
- \blacktriangleright each augmentation increases flow by Δ .

Theorem 23

We need $O(m \log C)$ augmentations. The algorithm can be implemented in time $\mathcal{O}(m^2 \log C)$.

EADS

© Ernst Mayr, Harald Räcke

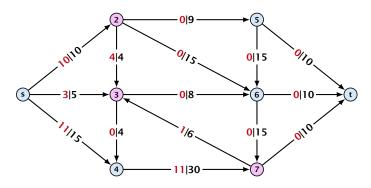
12.3 Capacity Scaling

466

468

Preflows

Example 25



A node that has $\sum_{e \in \text{out}(v)} f(e) < \sum_{e \in \text{into}(v)} f(e)$ is called an active node.

EADS

Preflows

Definition 24

An (s,t)-preflow is a function $f: E \mapsto \mathbb{R}^+$ that satisfies

1. For each edge *e*

$$0 \le f(e) \le c(e)$$
.

(capacity constraints)

2. For each $v \in V \setminus \{s, t\}$

$$\sum_{e \in \text{out}(v)} f(e) \le \sum_{e \in \text{into}(v)} f(e) .$$

EADS © Ernst Mayr, Harald Räcke

13.1 Generic Push Relabel

467

Preflows

Definition:

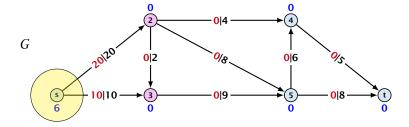
A labelling is a function $\ell: V \to \mathbb{N}$. It is valid for preflow f if

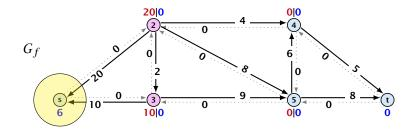
- $\ell(u) \leq \ell(v) + 1$ for all edges in the residual graph G_f (only non-zero capacity edges!!!)
- $\blacktriangleright \ell(s) = n$
- $ightharpoonup \ell(t) = 0$

Intuition:

The labelling can be viewed as a height function. Whenever the height from node u to node v decreases by more than 1 (i.e., it goes very steep downhill from u to v), the corresponding edge must be saturated.

Preflows





EADS © Ernst Mayr, Harald Räcke 13.1 Generic Push Relabel

470

472

Push Relabel Algorithms

Idea:

- start with some preflow and some valid labelling
- successively change the preflow while maintaining a valid labelling
- stop when you have a flow (i.e., no more active nodes)

Note that this is somewhat dual to an augmenting path algorithm. The former maintains the property that it has a feasible flow. It successively changes this flow until it saturates some cut in which case we conclude that the flow is maximum. A preflow push algorithm maintains the property that it has a saturated cut. The preflow is changed iteratively until it fulfills conservation constraints in which case we can conclude that we have a maximum flow.

EADS © Ernst Mayr, Harald Räcke

Preflows

Lemma 26

A preflow that has a valid labelling saturates a cut.

Proof:

- ▶ There are n nodes but n + 1 different labels from 0, ..., n.
- ▶ There must exist a label $d \in \{0, ..., n\}$ such that none of the nodes carries this label.
- ▶ Let $A = \{v \in V \mid \ell(v) > d\}$ and $B = \{v \in V \mid \ell(v) < d\}$.
- ▶ We have $s \in A$ and $t \in B$ and there is no edge from A to B in the residual graph G_f ; this means that (A,B) is a saturated cut.

Lemma 27

A flow that has a valid labelling is a maximum flow.



13.1 Generic Push Relabel

471

Changing a Preflow

An arc (u,v) with $c_f(u,v)>0$ in the residual graph is admissable if $\ell(u)=\ell(v)+1$ (i.e., it goes downwards w.r.t. labelling ℓ).

The push operation

Consider an active node u with excess flow $f(u) = \sum_{e \in \operatorname{into}(u)} f(e) - \sum_{e \in \operatorname{out}(u)} f(e)$ and suppose e = (u, v) is an admissable arc with residual capacity $c_f(e)$.

We can send flow $\min\{c_f(e), f(u)\}$ along e and obtain a new preflow. The old labelling is still valid (!!!).

- ▶ saturating push: $min{f(u), c_f(e)} = c_f(e)$ the arc e is deleted from the residual graph
- non-saturating push: $min\{f(u), c_f(e)\} = f(u)$ the node u becomes inactive

Push Relabel Algorithms

The relabel operation

Consider an active node u that does not have an outgoing admissable arc.

Increasing the label of u by 1 results in a valid labelling.

- ► Edges (w, u) incoming to u still fulfill their constraint $\ell(w) \le \ell(u) + 1$.
- ▶ An outgoing edge (u, w) had $\ell(u) < \ell(w) + 1$ before since it was not admissable. Now: $\ell(u) \le \ell(w) + 1$.

EADS © Ernst Mayr, Harald Räcke 13.1 Generic Push Relabel

474

Reminder

- ▶ In a preflow nodes may not fulfill conserveration constraints but a node may have more incoming flow than outgoing flow.
- Such a node is called active.
- ▶ A labelling is valid if for every edge (u, v) in the residual graph $\ell(u) \le \ell(v) + 1$.
- An arc (u, v) in residual graph is admissable if $\ell(u) = \ell(v) + 1$.
- A saturation push along e pushes an amount of c(e) flow along the edge, thereby saturating the edge (and making it dissappear from the residual graph).
- A non-saturating push along e = (u, v) pushes a flow of f(u), where f(u) is the excess flow of u. This makes u inactive.

Push Relabel Algorithms

Intuition:

We want to send flow downwards, since the source has a height/label of n and the target a height/label of 0. If we see an active node u with an admissible arc we push the flow at u towards the other end-point that has a lower height/label. If we do not have an admissible arc but excess flow into u it should roughly mean that the level/height/label of u should rise. (If we consider the flow to be water than this would be natural).

Note that the above intuition is very incorrect as the labels are integral, i.e., they cannot really be seen as the height of a node.

EADS © Ernst Mayr, Harald Räcke 13.1 Generic Push Relabel

475

Push Relabel Algorithms

```
Algorithm 46 maxflow(G, s, t, c)

1: find initial preflow f

2: while there is active node u do

3: if there is admiss. arc e out of u then

4: push(G, e, f, c)

5: else

6: relabel(u)

7: return f
```

In the following example we always stick to the same active node u until it becomes inactive but this is not required.

Preflow Push Algorithm

Animation for push relabel algorithms is only available in the lecture version of the slides.

© Ernst Mayr, Harald Räcke

13.1 Generic Push Relabel

478

480

Let $f: E \to \mathbb{R}_0^+$ be a preflow. We introduce the notation

$$f(x,y) = \begin{cases} 0 & (x,y) \notin E \\ f((x,y)) & (x,y) \in E \end{cases}$$

We have

$$\begin{split} f(B) &= \sum_{b \in B} f(b) \\ &= \sum_{b \in B} \left(\sum_{v \in V} f(v, b) - \sum_{v \in V} f(b, v) \right) \\ &= \sum_{b \in B} \left(\sum_{v \in A} f(v, b) + \sum_{v \in B} f(v, b) - \sum_{v \in A} f(b, v) - \sum_{v \in B} f(b, v) \right) \\ &= - \sum_{b \in B} \sum_{v \in A} f(b, v) \end{split}$$

Hence, the excess flow f(b) must be 0 for every node $b \in B$.

Analysis

Lemma 28

An active node has a path to s in the residual graph.

Proof.

- Let A denote the set of nodes that can reach s, and let B denote the remaining nodes. Note that $s \in A$.
- ▶ In the following we show that a node $b \in B$ has excess flow f(b) = 0 which gives the lemma.
- \triangleright In the residual graph there are no edges into A, and, hence, no edges leaving A/entering B can carry any flow.
- ▶ Let $f(B) = \sum_{v \in B} f(v)$ be the excess flow of all nodes in B.

EADS © Ernst Mayr, Harald Räcke

13.1 Generic Push Relabel

479

Analysis

Lemma 29

The label of a node cannot become larger than 2n-1.

Proof.

▶ When increasing the label at a node *u* there exists a path from u to s of length at most n-1. Along each edge of the path the height/label can at most drop by 1, and the label of the source is n.

Lemma 30

There are only $O(n^2)$ relabel operations.

Lemma 31

The number of saturating pushes performed is at most O(mn).

Proof.

- ightharpoonup Suppose that we just made a saturating push along (u, v).
- \blacktriangleright Hence, the edge (u, v) is deleted from the residual graph.
- \blacktriangleright For the edge to appear again, a push from v to u is required.
- Currently, $\ell(u) = \ell(v) + 1$, as we only make pushes along admissable edges.
- For a push from v to u the edge (v, u) must become admissable. The label of v must increase by at least 2.
- \blacktriangleright Since the label of v is at most 2n-1, there are at most n pushes along (u, v).

EADS © Ernst Mayr, Harald Räcke

13.1 Generic Push Relabel

Analysis

Theorem 33

There is an implementation of the generic push relabel algorithm with running time $O(n^2m)$.

For every node maintain a list of admissable edges starting at that node. Further maintain a list of active nodes.

A push along an edge (u, v) can be performed in constant time

- check whether edge (v, u) needs to be added to G_f
- ightharpoonup check whether (u, v) needs to be deleted (saturating push)
- check whether u becomes inactive and has to be deleted from the set of active nodes

A relabel at a node u can be performed in time $\mathcal{O}(n)$

- check for all outgoing edges if they become admissable
- check for all incoming edges if they become non-admissable

Lemma 32

The number of non-saturating pushes performed is at most $\mathcal{O}(n^2m)$.

Proof.

- ▶ Define a potential function $\Phi(f) = \sum_{\text{active nodes } v} \ell(v)$
- A saturating push increases Φ by $\leq 2n$ (when the target node becomes active it may contribute at most 2n to the sum).
- \blacktriangleright A relabel increases Φ by at most 1.
- \blacktriangleright A non-saturating push decreases Φ by at least 1 as the node that is pushed from becomes inactive and has a label that is strictly larger than the target.
- Hence.

```
#non-saturating_pushes \leq #relabels + 2n \cdot #saturating_pushes
                             \leq \mathcal{O}(n^2m).
```

For special variants of push relabel algorithms we organize the neighbours of a node into a linked list (possible neighbours in the residual graph G_f). Then we use the discharge-operation:

```
Algorithm 47 discharge(u)
1: while u is active do
        v \leftarrow u.current-neighbour
        if v = \text{null then}
3:
             relabel(u)
4:
             u.current-neighbour ← u.neighbour-list-head
5:
        else
6:
             if (u, v) admissable then push(u, v)
7:
             else u.current-neighbour \leftarrow v.next-in-list
8:
```

Note that *u.current-neighbour* is a global variable. It is only changed within the discharge routine, but keeps its value between consecutive calls to discharge.

Lemma 34

If v = null in Line 3, then there is no outgoing admissable edge from u.

Proof.

- \triangleright While pushing from u the current-neighbour pointer is only advanced if the current edge is not admissable.
- ▶ The only thing that could make the edge admissable again would be a relabel at u.
- If we reach the end of the list (v = null) all edges are not admissable.

This shows that discharge(u) is correct, and that we can perform a relabel in line 4.



© Ernst Mayr, Harald Räcke

13.1 Generic Push Relabel

488

13.2 Relabel to Front

Lemma 35 (Invariant)

In Line 6 of the relabel-to-front algorithm the following invariant holds.

- 1. The sequence L is topologically sorted w.r.t. the set of admissable edges; this means for an admissable edge (x, y)the node x appears before γ in sequence L.
- **2.** No node before u in the list L is active.

EADS 🖺 📗 🖟 © Ernst Mayr, Harald Räcke

13.2 Relabel to Front

```
Algorithm 48 relabel-to-front(G, s, t)
1: initialize preflow
2: initialize node list L containing V \setminus \{s, t\} in any order
3: foreach u \in V \setminus \{s, t\} do
        u.current-neighbour ← u.neighbour-list-head
5: u \leftarrow L.head
6: while u \neq \text{null do}
         old-height \leftarrow \ell(u)
         discharge(u)
8:
         if \ell(u) > old-height then // relabel happened
               move u to the front of L
10:
11:
         u \leftarrow u.next
```

EADS © Ernst Mayr, Harald Räcke

13.2 Relabel to Front

Proof:

- Initialization:
 - 1. In the beginning s has label $n \ge 2$, and all other nodes have label 0. Hence, no edge is admissable, which means that any ordering L is permitted.
 - **2.** We start with *u* being the head of the list; hence no node before u can be active
- Maintenance:
 - ▶ Pushes do no create any new admissable edges. Therefore, if discharge() does not relabel u, L is still topologically sorted.
 - After relabeling, u cannot have admissable incoming edges as such an edge (x, u) would have had a difference $\ell(x) - \ell(u) \ge 2$ before the re-labeling (such edges do not exist in the residual graph).

Hence, moving u to the front does not violate the sorting property for any edge; however it fixes this property for all admissable edges leaving u that were generated by the relabeling.

13.2 Relabel to Front

Proof:

- Maintenance:
 - 2. If we do a relabel there is nothing to prove because the only node before u' (u in the next iteration) will be the current u; the discharge(u) operation only terminates when u is not active anymore.

For the case that we do not relabel, observe that the only way a predecessor could be active is that we push flow to it via an admissable arc. However, all admissable arc point to successors of u.

Note that the invariant means that for u = null we have a preflow with a valid labelling that does not have active nodes. This means we have a maximum flow.



13.2 Relabel to Front

13.2 Relabel to Front

Lemma 37

The cost for all relabel-operations is only $\mathcal{O}(n^2)$.

A relabel-operation at a node is constant time (increasing the label and resetting *u.current-neighbour*). In total we have $\mathcal{O}(n^2)$ relabel-operations.

13.2 Relabel to Front

Lemma 36

There are at most $\mathcal{O}(n^3)$ calls to discharge(u).

Every discharge operation without a relabel advances u (the current node within list L). Hence, if we have n discharge operations without a relabel we have u = null and the algorithm terminates.

Therefore, the number of calls to discharge is at most $n(\#relabels + 1) = \mathcal{O}(n^3).$

EADS © Ernst Mayr, Harald Räcke

EADS

13.2 Relabel to Front

491

13.2 Relabel to Front

Note that by definition a saturing push operation $(\min\{c_f(e), f(u)\} = c_f(e))$ can at the same time be a non-saturating push operation (min $\{c_f(e), f(u)\} = f(u)$).

Lemma 38

The cost for all saturating push-operations that are **not** also non-saturating push-operations is only O(mn).

Note that such a push-operation leaves the node u active but makes the edge e disappear from the residual graph. Therefore the push-operation is immediately followed by an increase of the pointer u.current-neighbour.

This pointer can traverse the neighbour-list at most O(n) times (upper bound on number of relabels) and the neighbour-list has only degree(u) + 1 many entries (+1 for null-entry).

│□│□□ © Ernst Mayr, Harald Räcke

13.2 Relabel to Front

Lemma 39

The cost for all non-saturating push-operations is only $\mathcal{O}(n^3)$.

A non-saturating push-operation takes constant time and ends the current call to discharge(). Hence, there are only $\mathcal{O}(n^3)$ such operations.

Theorem 40

The push-relabel algorithm with the rule relabel-to-front takes time $\mathcal{O}(n^3)$.

EADS

© Ernst Mayr, Harald Räcke

13.2 Relabel to Front

13.3 Highest label

Lemma 41

When using highest label the number of non-saturating pushes is only $\mathcal{O}(n^3)$.

A push from a node on level ℓ can only "activate" nodes on levels strictly less than ℓ .

This means, after a non-saturating push from u a relabel is required to make u active again.

Hence, after n non-saturating pushes without an intermediate relabel there are no active nodes left.

Therefore, the number of non-saturating pushes is at most $n(\#relabels + 1) = \mathcal{O}(n^3).$

13.3 Highest label

Algorithm 49 highest-label (G, s, t)

- 1: initialize preflow
- 2: **foreach** $u \in V \setminus \{s, t\}$ **do**
- $u.current-neighbour \leftarrow u.neighbour-list-head$
- 4: **while** \exists active node u **do**
- select active node u with highest label
- discharge(u)

EADS © Ernst Mayr, Harald Räcke

13.3 Highest label

13.3 Highest label

Since a discharge-operation is terminated by a non-saturating push this gives an upper bound of $\mathcal{O}(n^3)$ on the number of discharge-operations.

The cost for relabels and saturating pushes can be estimated in exactly the same way as in the case of the generic push-relabel algorithm.

Ouestion:

How do we find the next node for a discharge operation?

пп EADS EADS © Ernst Mayr, Harald Räcke 13.3 Highest label

13.3 Highest label

Maintain lists L_i , $i \in \{0, ..., 2n\}$, where list L_i contains active nodes with label *i* (maintaining these lists induces only constant additional cost for every push-operation and for every relabel-operation).

After a discharge operation terminated for a node u with label k, traverse the lists $L_k, L_{k-1}, \ldots, L_0$, (in that order) until you find a non-empty list.

Unless the last (non-saturating) push was to s or t the list k-1must be non-empty (i.e., the search takes constant time).

© Ernst Mayr, Harald Räcke

13.3 Highest label

13.3 Highest label

Proof of the Lemma.

- ▶ We only show that the number of pushes to the source is at most $\mathcal{O}(n^2)$. A similar argument holds for the target.
- After a node v (which must have $\ell(v) = n + 1$) made a non-saturating push to the source there needs to be another node whose label is increased from $\leq n + 1$ to n + 2 before v can become active again.
- \blacktriangleright This happens for every push that v makes to the source. Since, every node can pass the threshold n + 2 at most once, v can make at most n pushes to the source.
- ▶ As this holds for every node the total number of pushes to the source is at most $\mathcal{O}(n^2)$.

13.3 Highest label

Hence, the total time required for searching for active nodes is at most

$$\mathcal{O}(n^3) + n(\#non\text{-}saturating\text{-}pushes\text{-}to\text{-}s\text{-}or\text{-}t)$$

Lemma 42

The number of non-saturating pushes to s or t is at most $\mathcal{O}(n^2)$.

With this lemma we get

Theorem 43

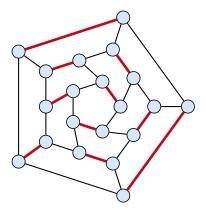
The push-relabel algorithm with the rule highest-label takes time $\mathcal{O}(n^3)$.

EADS © Ernst Mayr, Harald Räcke

13.3 Highest label

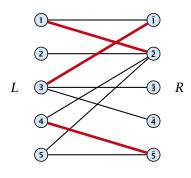
Matching

- ▶ Input: undirected graph G = (V, E).
- $ightharpoonup M \subseteq E$ is a matching if each node appears in at most one edge in M.
- Maximum Matching: find a matching of maximum cardinality



Bipartite Matching

- ▶ Input: undirected, bipartite graph $G = (L \uplus R, E)$.
- ▶ $M \subseteq E$ is a matching if each node appears in at most one edge in M.
- Maximum Matching: find a matching of maximum cardinality



© Ernst Mayr, Harald Räcke

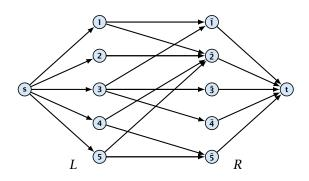
14.1 Matching

502

504

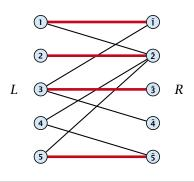
Maxflow Formulation

- ▶ Input: undirected, bipartite graph $G = (L \uplus R \uplus \{s, t\}, E')$.
- ▶ Direct all edges from *L* to *R*.
- ▶ Add source *s* and connect it to all nodes on the left.
- ightharpoonup Add t and connect all nodes on the right to t.
- All edges have unit capacity.



Bipartite Matching

- ▶ Input: undirected, bipartite graph $G = (L \uplus R, E)$.
- ▶ $M \subseteq E$ is a matching if each node appears in at most one edge in M.
- Maximum Matching: find a matching of maximum cardinality



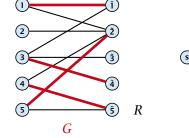
EADS © Ernst Mayr, Harald Räcke 14.1 Matching

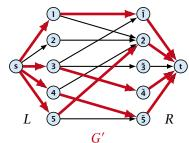
503

Proof

Max cardinality matching in $G \le \text{value}$ of maxflow in G'

- Given a maximum matching M of cardinality k.
- Consider flow f that sends one unit along each of k paths.
- f is a flow and has cardinality k.





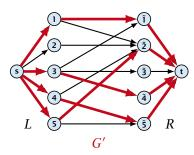
EADS © Ernst Mayr, Harald Räcke 14.1 Matching

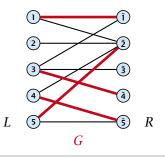
EADS © Ernst Mayr, Harald Räcke 14.1 Matching

Proof

Max cardinality matching in $G \ge \text{value of maxflow in } G'$

- \blacktriangleright Let f be a maxflow in G' of value k
- ▶ Integrality theorem $\Rightarrow k$ integral; we can assume f is 0/1.
- ▶ Consider M= set of edges from L to R with f(e) = 1.
- Each node in L and R participates in at most one edge in M.
- ightharpoonup |M| = k, as the flow must use at least k middle edges.





EADS © Ernst Mayr, Harald Räcke 14.1 Matching

506

508

14.1 Matching

Which flow algorithm to use?

- Generic augmenting path: $\mathcal{O}(m \operatorname{val}(f^*)) = \mathcal{O}(mn)$.
- ► Capacity scaling: $\mathcal{O}(m^2 \log C) = \mathcal{O}(m^2)$.

EADS © Ernst Mayr, Harald Räcke

14.1 Matching

507

Baseball Elimination

team	wins	losses	remaining games			
i	w_i	ℓ_i	Atl	Phi	NY	Mon
Atlanta	83	71	_	1	6	1
Philadelphia	80	79	1	_	0	2
New York	78	78	6	0	_	0
Montreal	77	82	1	2	0	_

Which team can end the season with most wins?

- Montreal is eliminated, since even after winning all remaining games there are only 80 wins.
- ▶ But also Philadelphia is eliminated. Why?

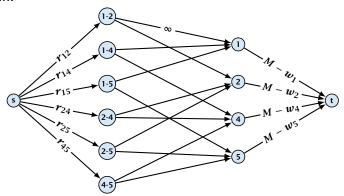
Baseball Elimination

Formal definition of the problem:

- ▶ Given a set S of teams, and one specific team $z \in S$.
- ▶ Team x has already won w_x games.
- ▶ Team x still has to play team y, r_{xy} times.
- ▶ Does team z still have a chance to finish with the most number of wins.

Baseball Elimination

Flow network for z = 3. M is number of wins Team 3 can still obtain.



Idea. Distribute the results of remaining games in such a way that no team gets too many wins.

EADS © Ernst Mayr, Harald Räcke 14.2 Baseball Elimination

510

Theorem 44

A team z is eliminated if and only if the flow network for z does not allow a flow of value $\sum_{i,j \in S \setminus \{z\}, i < j} r_{i,j}$.

Proof (⇐)

- ► Consider the mincut *A* in the flow network. Let *T* be the set of team-nodes in *A*.
- ▶ If for a node x-y not both team-nodes x and y are in T, then x- $y \notin A$ as otw. the cut would cut an infinite capacity edge.
- ▶ We don't find a flow that saturates all source edges:

$$r(S \setminus \{z\}) > \operatorname{cap}(S, V \setminus S)$$

$$\geq \sum_{i < j: i \notin T \lor j \notin T} r_{ij} + \sum_{i \in T} (M - w_i)$$

$$\geq r(S \setminus \{z\}) - r(T) + |T|M - w(T)$$

▶ This gives M < (w(T) + r(T))/|T|, i.e., z is eliminated.

Certificate of Elimination

Let $T \subseteq S$ be a subset of teams. Define

$$w(T) := \sum_{i \in T} w_i, \qquad r(T) := \sum_{i,j \in T, i < j} r_{ij}$$
 wins of teams in T

If $\frac{w(T)+r(T)}{|T|} > M$ then one of the teams in T will have more than M wins in the end. A team that can win at most M games is therefore eliminated.

EADS © Ernst Mayr, Harald Räcke 14.2 Baseball Elimination

511

Baseball Elimination

Proof (⇒)

- Suppose we have a flow that saturates all source edges.
- ▶ We can assume that this flow is integral.
- For every pairing x-y it defines how many games team x and team y should win.
- ▶ The flow leaving the team-node x can be interpreted as the additional number of wins that team x will obtain.
- ▶ This is less than $M w_X$ because of capacity constraints.
- ► Hence, we found a set of results for the remaining games, such that no team obtains more than *M* wins in total.
- ► Hence, team *z* is not eliminated.

EADS © Ernst Mayr, Harald Räcke 14.2 Baseball Elimination

Project Selection

Project selection problem:

- \triangleright Set P of possible projects. Project v has an associated profit p_{ν} (can be positive or negative).
- ► Some projects have requirements (taking course EA2 requires course EA1).
- ightharpoonup Dependencies are modelled in a graph. Edge (u, v) means "can't do project u without also doing project v."
- ▶ A subset A of projects is feasible if the prerequisites of every project in *A* also belong to *A*.

Goal: Find a feasible set of projects that maximizes the profit.

© Ernst Mayr, Harald Räcke

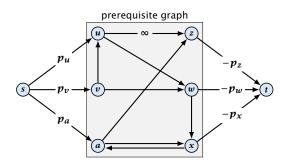
14.3 Project Selection

514

Project Selection

Mincut formulation:

- Edges in the prerequisite graph get infinite capacity.
- Add edge (s, v) with capacity p_v for nodes v with positive profit.
- Create edge (v,t) with capacity $-p_v$ for nodes v with negative profit.

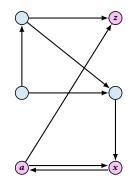


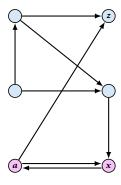
OErnst Mayr, Harald Räcke

Project Selection

The prerequisite graph:

- $\{x, a, z\}$ is a feasible subset.
- \blacktriangleright {x, a} is infeasible.





EADS © Ernst Mayr, Harald Räcke

14.3 Project Selection

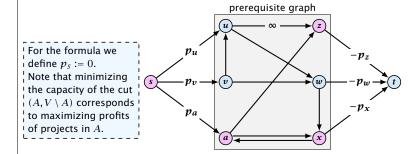
515

Theorem 45

A is a mincut if $A \setminus \{s\}$ is the optimal set of projects.

Proof.

- ▶ *A* is feasible because of capacity infinity edges.
- $\sum_{v:p_v>0} p_v - \sum_{v\in A} p_v$



Mincost Flow

Problem Definition:

$$\begin{aligned} & \min & & \sum_{e} c(e) f(e) \\ & \text{s.t.} & & \forall e \in E: & 0 \leq f(e) \leq u(e) \\ & & \forall v \in V: & f(v) = b(v) \end{aligned}$$

- ightharpoonup G = (V, E) is a directed graph.
- ▶ $u: E \to \mathbb{R}_0^+ \cup \{\infty\}$ is the capacity function.
- $ightharpoonup c: E
 ightharpoonup \mathbb{R}$ is the cost function (note that c(e) may be negative).
- ▶ $b: V \to \mathbb{R}$, $\sum_{v \in V} b(v) = 0$ is a demand function.

EADS © Ernst Mayr, Harald Räcke 15 Mincost Flow

518

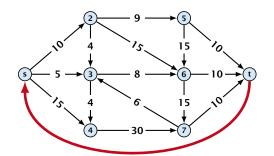
520

Solve Maxflow Using Mincost Flow

Solve decision version of maxflow:

- ▶ Given a flow network for a standard maxflow problem, and a value k.
- ▶ Set b(v) = 0 for every node apart from s or t. Set b(s) = -kand b(t) = k.
- ▶ Set edge-costs to zero, and keep the capacities.
- ▶ There exists a maxflow of value k if and only if the mincost-flow problem is feasible.

Solve Maxflow Using Mincost Flow



- Given a flow network for a standard maxflow problem.
- ▶ Set b(v) = 0 for every node. Keep the capacity function ufor all edges. Set the cost c(e) for every edge to 0.
- Add an edge from t to s with infinite capacity and cost -1.
- ▶ Then, $val(f^*) = -cost(f_{min})$, where f^* is a maxflow, and f_{\min} is a mincost-flow.

EADS © Ernst Mayr, Harald Räcke

15 Mincost Flow

519

Generalization

Our model:

$$\begin{array}{ll} \min & \sum_{e} c(e) f(e) \\ \text{s.t.} & \forall e \in E: \ 0 \leq f(e) \leq u(e) \\ & \forall v \in V: \ f(v) = b(v) \end{array}$$

where
$$b: V \to \mathbb{R}$$
, $\sum_{v} b(v) = 0$; $u: E \to \mathbb{R}_0^+ \cup \{\infty\}$; $c: E \to \mathbb{R}$;

A more general model?

$$\begin{aligned} & \min \quad \sum_{e} c(e) f(e) \\ & \text{s.t.} \quad \forall e \in E: \ \ell(e) \leq f(e) \leq u(e) \\ & \quad \forall v \in V: \ a(v) \leq f(v) \leq b(v) \end{aligned}$$

where
$$a: V \to \mathbb{R}$$
, $b: V \to \mathbb{R}$; $\ell: E \to \mathbb{R} \cup \{-\infty\}$, $u: E \to \mathbb{R} \cup \{\infty\}$ $c: E \to \mathbb{R}$;

Generalization

Differences

- Flow along an edge e may have non-zero lower bound $\ell(e)$.
- Flow along e may have negative upper bound u(e).
- ightharpoonup The demand at a node v may have lower bound a(v) and upper bound b(v) instead of just lower bound = upper bound = b(v).

EADS

EADS © Ernst Mayr, Harald Räcke

15 Mincost Flow

522

524

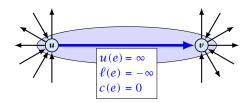
Reduction II

min $\sum_{e} c(e) f(e)$

s.t. $\forall e \in E : \ell(e) \leq f(e) \leq u(e)$

 $\forall v \in V : f(v) = b(v)$

We can assume that either $\ell(e) \neq -\infty$ or $u(e) \neq \infty$:



If c(e) = 0 we can contract the edge/identify nodes u and v.

If $c(e) \neq 0$ we can transform the graph so that c(e) = 0.

Reduction I

min $\sum_{e} c(e) f(e)$

s.t. $\forall e \in E : \ell(e) \leq f(e) \leq u(e)$

 $\forall v \in V : a(v) \leq f(v) \leq b(v)$

We can assume that a(v) = b(v):

Add new node r.

Add edge (r, v) for all $v \in V$.

Set $\ell(e) = c(e) = 0$ for these edges.

Set u(e) = b(v) - a(v) for edge (r, v).

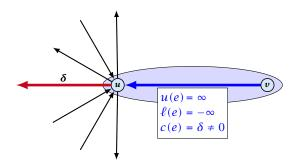
Set a(v) = b(v) for all $v \in V$.

Set $b(r) = -\sum_{v \in V} b(v)$.

 $-\sum_{v} b(v)$ is negative; hence r is only sending flow.

Reduction II

We can transform any network so that a particular edge has cost c(e) = 0:

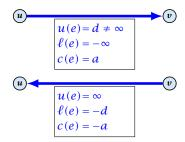


Additionally we set b(u) = 0.

Reduction III

$$\begin{aligned} & \text{min} & & \sum_{e} c(e) f(e) \\ & \text{s.t.} & & \forall e \in E: & \ell(e) \leq f(e) \leq u(e) \\ & & \forall v \in V: & f(v) = b(v) \end{aligned}$$

We can assume that $\ell(e) \neq -\infty$:



Replace the edge by an edge in opposite direction.

EADS © Ernst Mayr, Harald Räcke 15 Mincost Flow

526

Applications

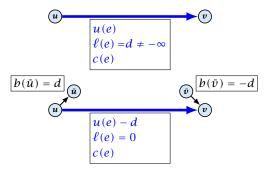
Caterer Problem

- \triangleright She needs to supply r_i napkins on N successive days.
- \triangleright She can buy new napkins at p cents each.
- ► She can launder them at a fast laundry that takes *m* days and cost *f* cents a napkin.
- She can use a slow laundry that takes k > m days and costs s cents each.
- At the end of each day she should determine how many to send to each laundry and how many to buy in order to fulfill demand.
- Minimize cost.

Reduction IV

min $\sum_{e} c(e) f(e)$ s.t. $\forall e \in E : \ell(e) \leq f(e) \leq u(e)$ $\forall v \in V : f(v) = b(v)$

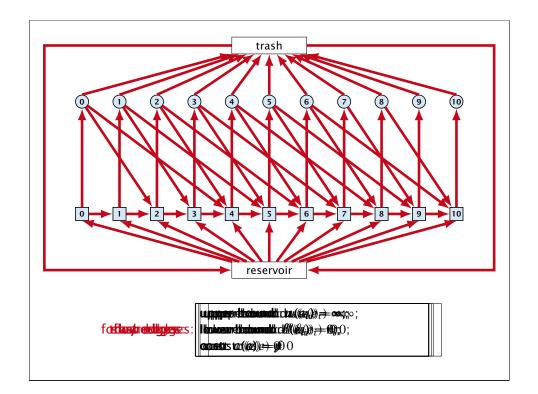
We can assume that $\ell(e) = 0$:



The added edges have infinite capacity and cost c(e)/2.

EADS © Ernst Mayr, Harald Räcke

15 Mincost Flow



Residual Graph

The residual graph for a mincost flow is exactly defined as the residual graph for standard flows, with the only exception that one needs to define a cost for the residual edge.

For a flow of z from u to v the residual edge (v, u) has capacity z and a cost of -c((u,v)).

EADS © Ernst Mayr, Harald Räcke 15 Mincost Flow

530

Lemma 46

 $g = f^* - f$ is obtained by computing $\Delta(e) = f^*(e) - f(e)$ for every edge e = (u, v). If the result is positive set $g((u, v)) = \Delta(e)$ A given flow is a mi and g((v,u)) = 0; otw. set g((u,v)) = 0 and $g((v,u)) = -\Delta(e)$. residual graph G_f does not have a feasible circulation of negative cost.

 \Rightarrow Suppose that q is a feasible circulation of negative cost in the residual graph.

Then f + g is a feasible flow with cost cost(f) + cost(g) < cost(f). Hence, f is not minimum cost.

 \leftarrow Let f be a non-mincost flow, and let f^* be a min-cost flow. We need to show that the residual graph has a feasible circulation with negative cost.

Clearly $f^* - f$ is a circulation of negative cost. One can also easily see that it is feasible for the residual graph. (after sending -f in the residual graph (pushing all flow back) we arrive at the original graph; for this f^* is clearly feasible)

15 Mincost Flow

A circulation in a graph G = (V, E) is a function $f : E \to \mathbb{R}^+$ that has an excess flow f(v) = 0 for every node $v \in V$.

A circulation is feasible if it fulfills capacity constraints, i.e., $f(e) \le u(e)$ for every edge of G.

EADS © Ernst Mayr, Harald Räcke

15 Mincost Flow

531

15 Mincost Flow

Lemma 47

A graph (without zero-capacity edges) has a feasible circulation of negative cost if and only if it has a negative cycle w.r.t. edge-weights $c: E \to \mathbb{R}$.

Proof.

- Suppose that we have a negative cost circulation.
- Find directed path only using edges that have non-zero flow.
- If this path has negative cost you are done.
- ▶ Otherwise send flow in opposite direction along the cycle until the bottleneck edge(s) does not carry any flow.
- You still have a circulation with negative cost.
- Repeat.

|||||||||| © Ernst Mayr, Harald Räcke

15 Mincost Flow

15 Mincost Flow

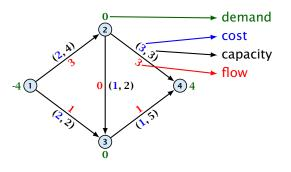
Algorithm 49 CycleCanceling(G = (V, E), c, u, b)

- 1: establish a feasible flow f in G
- 2: while G_f contains negative cycle do
- use Bellman-Ford to find a negative circuit Z
- $\delta \leftarrow \min\{u_f(e) \mid e \in Z\}$ 4:
- augment δ units along Z and update G_f 5:

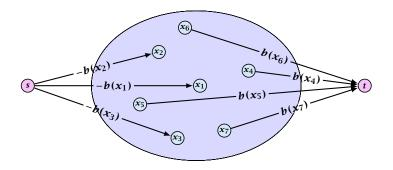
EADS © Ernst Mayr, Harald Räcke 15 Mincost Flow

534

15 Mincost Flow



How do we find the initial feasible flow?



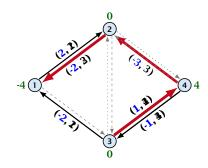
- Connect new node s to all nodes with negative b(v)-value.
- Connect nodes with positive b(v)-value to a new node t.
- ► There exist a feasible flow in the original graph iff in the resulting graph there exists an s-t flow of value

$$\sum_{v:b(v)<0} (-b(v)) = \sum_{v:b(v)>0} b(v) \ .$$

15 Mincost Flow

ПП EADS

EADS © Ernst Mayr, Harald Räcke



15 Mincost Flow

Lemma 48

The improving cycle algorithm runs in time $\mathcal{O}(nm^2CU)$, for integer capacities and costs, when for all edges e, $|c(e)| \leq C$ and $|u(e)| \leq U$.

- ▶ Running time of Bellman-Ford is O(mn).
- ▶ Pushing flow along the cycle can be done in time O(m).
- ► Each iteration decreases the total cost by at least 1.
- ► The true optimum cost must lie in the interval [-CU,...,+CU].

Note that this lemma is weak since it does not allow for edges with infinite capacity.



15 Mincost Flow

538

15 Mincost Flow

A general mincost flow problem is of the following form:

$$\begin{aligned} & \min & & \sum_{e} c(e) f(e) \\ & \text{s.t.} & & \forall e \in E: & \ell(e) \leq f(e) \leq u(e) \\ & & & \forall v \in V: & a(v) \leq f(v) \leq b(v) \end{aligned}$$

where
$$a: V \to \mathbb{R}$$
, $b: V \to \mathbb{R}$; $\ell: E \to \mathbb{R} \cup \{-\infty\}$, $u: E \to \mathbb{R} \cup \{\infty\}$ $c: E \to \mathbb{R}$;

Lemma 49 (without proof)

A general mincost flow problem can be solved in polynomial time.



15 Mincost Flow